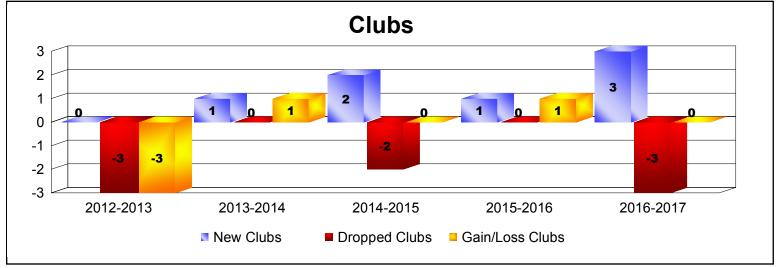
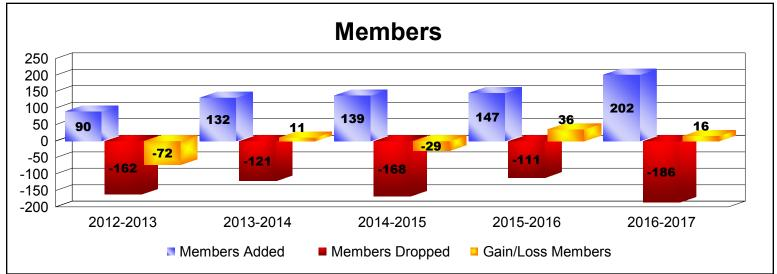
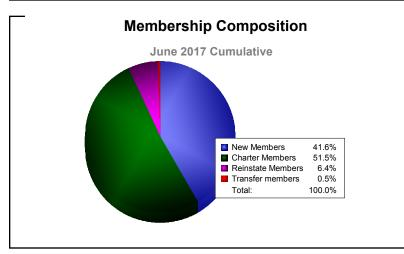
District 4 L1

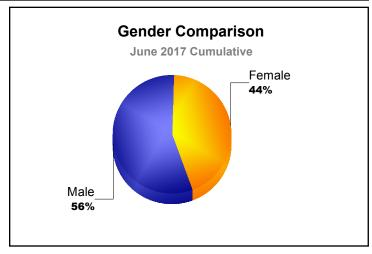
As of June 2017 Cumulative

Year	New Clubs	Dropped Clubs	Gain/ Loss Clubs	New Members	Charter Members	Reinstate Members	Transfer Members	Total Member Added	Total Members Dropped	Gain/ Loss Members
2012-2013	0	-3	-3	67	5	11	7	90	-162	-72
2013-2014	1	0	1	94	32	2	4	132	-121	11
2014-2015	2	-2	0	80	48	8	3	139	-168	-29
2015-2016	1	0	1	105	33	5	4	147	-111	36
2016-2017	3	-3	0	84	104	13	1	202	-186	16
Average	1	-2	0	86	44	8	4	142	-150	-8









MBR0065 Page 1 of 1 7/21/2017 12:52:23PM